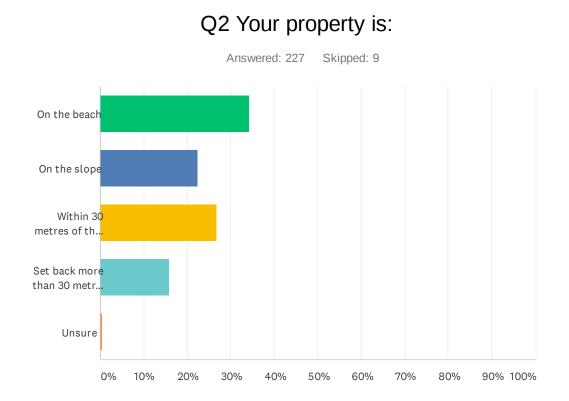
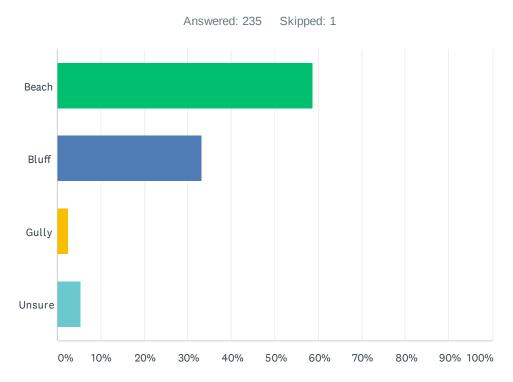


| ANSWER CHOICES                         | RESPONSES |     |
|--|-----------|-----|
| Town of Goderich                       | 5.98%     | 14  |
| Township of Ashfield-Colborne-Wawanosh | 75.21%    | 176 |
| Municipality of Central Huron          | 18.38%    | 43  |
| Not sure                               | 0.43%     | 1   |
| Total Respondents: 234                 |           |     |

#### 1/26

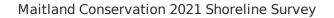


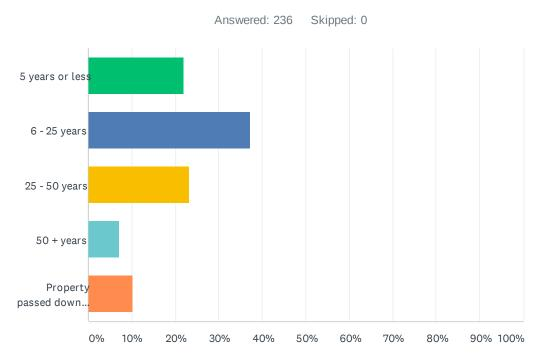
| ANSWER CHOICES  | RESPONSES |     |
|---|-----------|-----|
| On the beach  | 34.36%    | 78  |
| On the slope  | 22.47%    | 51  |
| Within 30 metres of the top of the bank               | 26.87%    | 61  |
| Set back more than 30 metres from the top of the bank | 15.86%    | 36  |
| Unsure  | 0.44%     | 1   |
| TOTAL   |           | 227 |



### Q3 The closest shoreline access is along a:

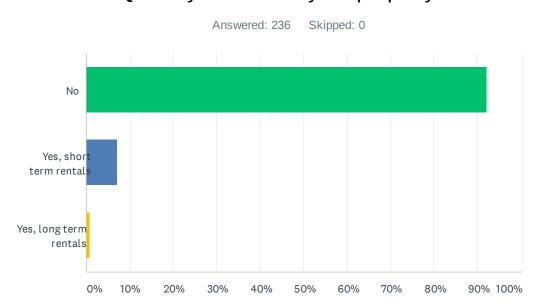
| ANSWER CHOICES | RESPONSES |     |
|----------------|-----------|-----|
| Beach          | 58.72% 1  | 138 |
| Bluff          | 33.19%    | 78  |
| Gully          | 2.55%     | 6   |
| Unsure         | 5.53%     | 13  |
| TOTAL          | 2         | 235 |





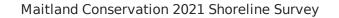
### Q4 How long have you owned your property?

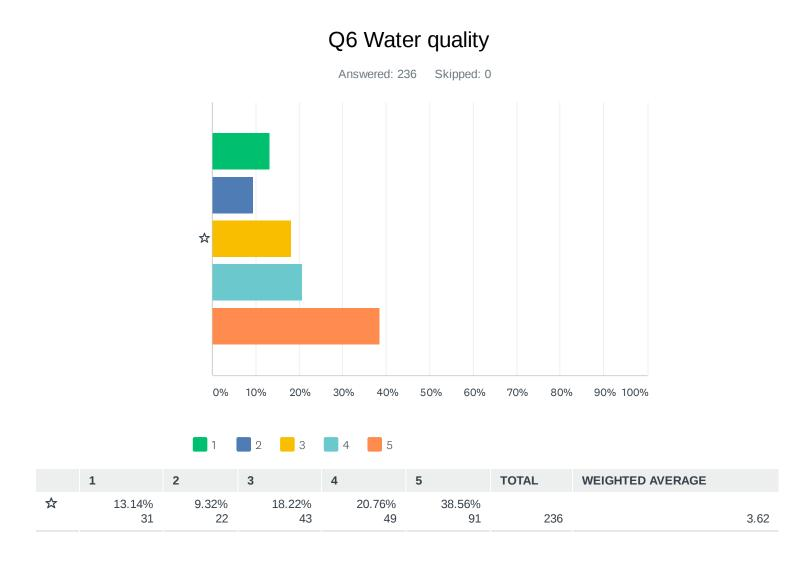
| ANSWER CHOICES   | RESPONSES |     |
|--|-----------|-----|
| 5 years or less  | 22.03%    | 52  |
| 6 - 25 years   | 37.29%    | 88  |
| 25 - 50 years  | 23.31%    | 55  |
| 50 + years   | 7.20%     | 17  |
| Property passed down through your family for several generations | 10.17%    | 24  |
| TOTAL  |           | 236 |

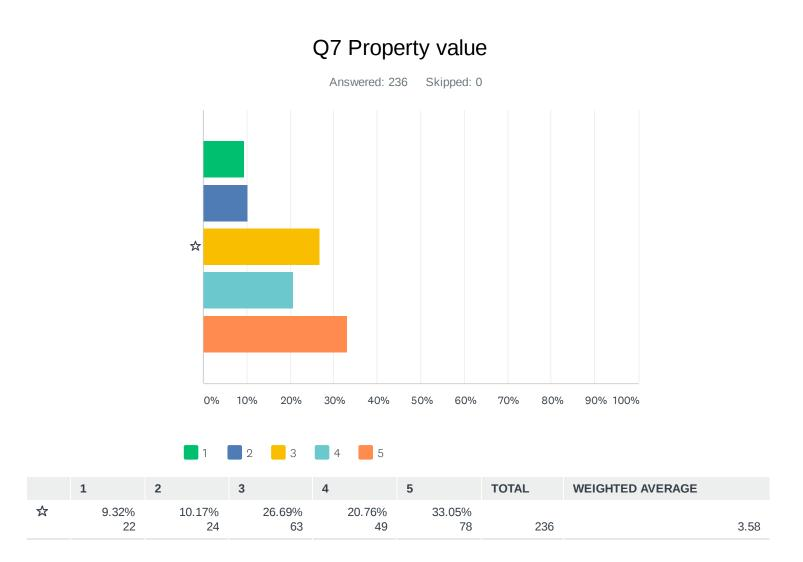


| ANSWER CHOICES          | RESPONSES |     |
|-------------------------|-----------|-----|
| No                      | 91.95%    | 217 |
| Yes, short term rentals | 7.20%     | 17  |
| Yes, long term rentals  | 0.85%     | 2   |
| TOTAL                   |           | 236 |

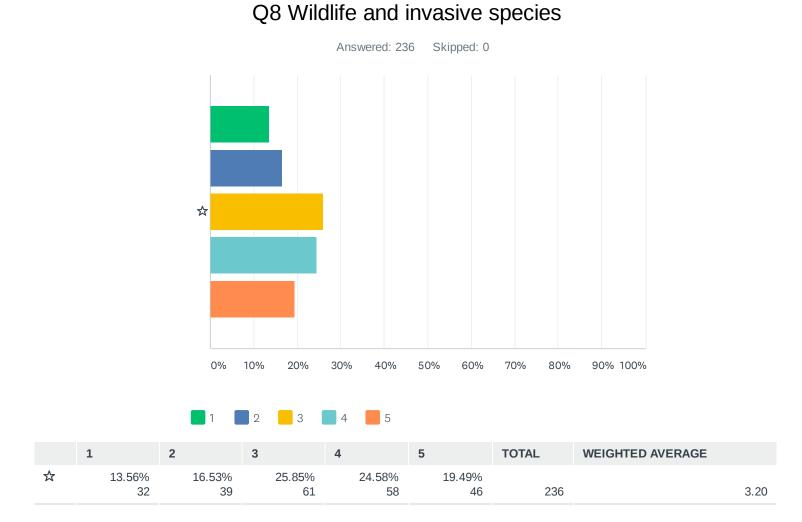
### Q5 Do you rent out your property?



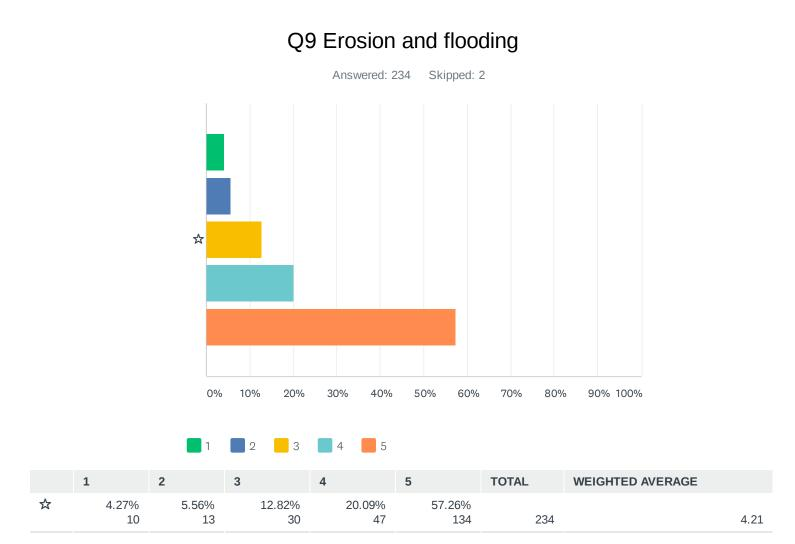





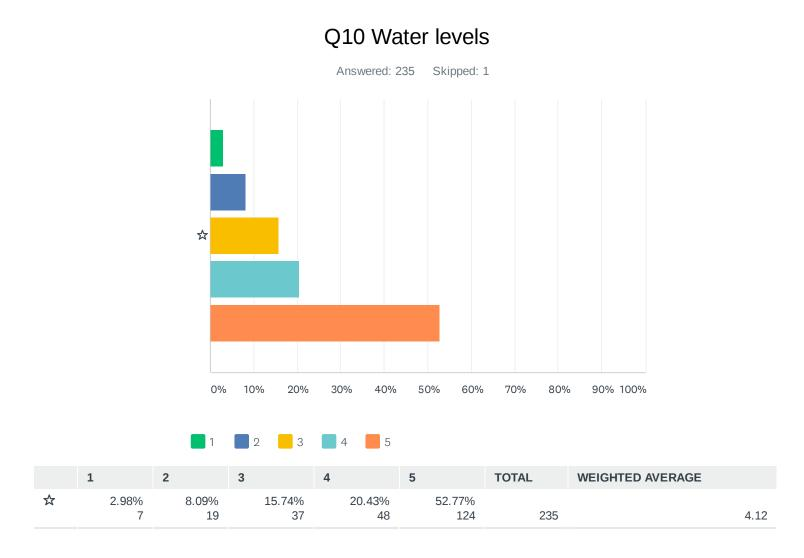
#### Maitland Conservation 2021 Shoreline Survey

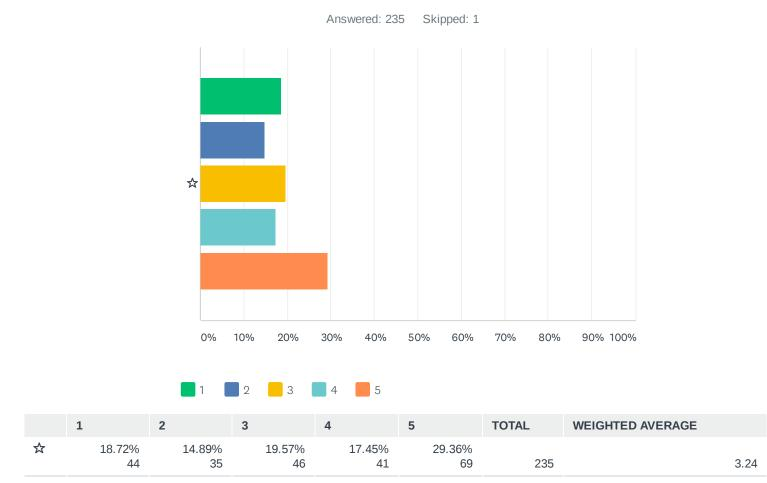


#### Maitland Conservation 2021 Shoreline Survey



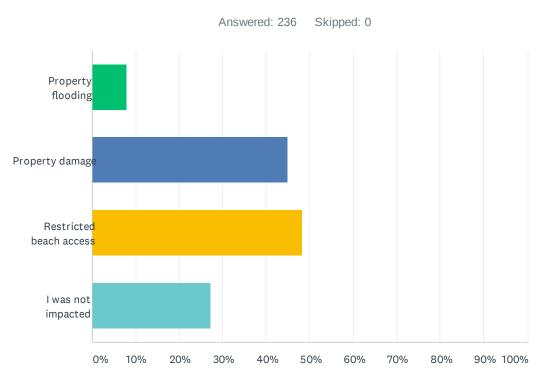






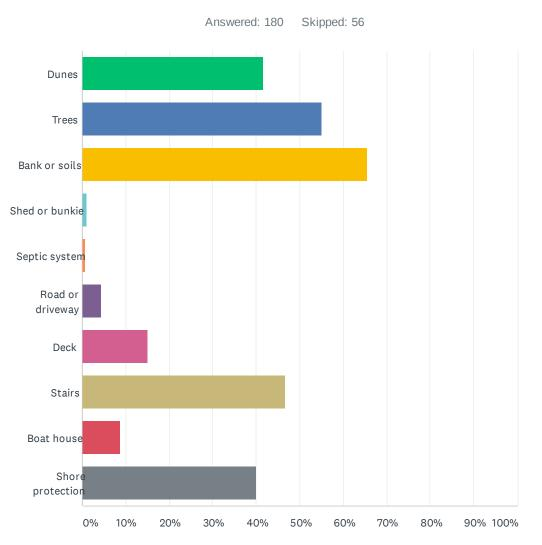
### Q11 New construction development

## Q12 Did the high lake levels in 2019 and 2020 impact your property? Select all that apply.



| ANSWER CHOICES          | RESPONSES |     |
|-------------------------|-----------|-----|
| Property flooding       | 8.05%     | 19  |
| Property damage         | 44.92%    | 106 |
| Restricted beach access | 48.31%    | 114 |
| I was not impacted      | 27.12%    | 64  |
| Total Respondents: 236  |           |     |

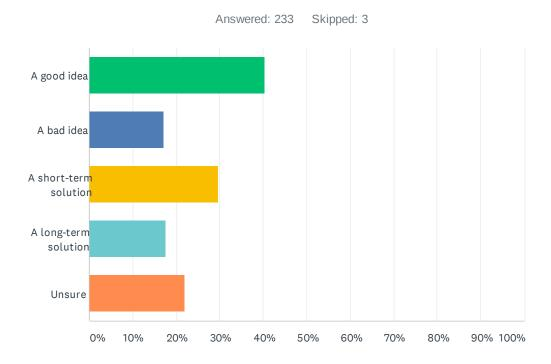
# Q13 If your property was impacted by high water, what was damaged or destroyed? Select all that apply.



#### Maitland Conservation 2021 Shoreline Survey

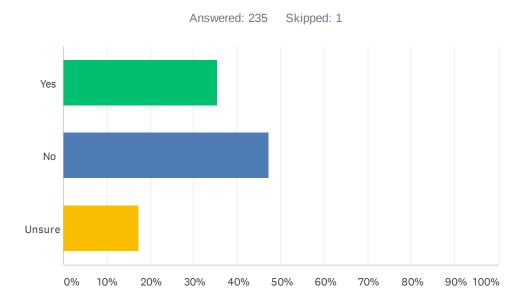
| ANSWER CHOICES         | RESPONSES |     |
|------------------------|-----------|-----|
| Dunes                  | 41.67%    | 75  |
| Trees                  | 55.00%    | 99  |
| Bank or soils          | 65.56%    | 118 |
| Shed or bunkie         | 1.11%     | 2   |
| Septic system          | 0.56%     | 1   |
| Road or driveway       | 4.44%     | 8   |
| Deck                   | 15.00%    | 27  |
| Stairs                 | 46.67%    | 84  |
| Boat house             | 8.89%     | 16  |
| Shore protection       | 40.00%    | 72  |
| Total Respondents: 180 |           |     |

# Q14 Lakefront property owners often ask us about building shore protection. Do you believe building a wall is: (check all that apply)



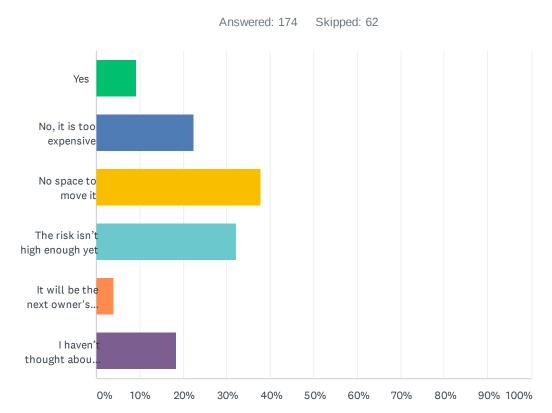
| ANSWER CHOICES         | RESPONSES |    |
|------------------------|-----------|----|
| A good idea            | 40.34%    | 94 |
| A bad idea             | 17.17%    | 40 |
| A short-term solution  | 29.61%    | 69 |
| A long-term solution   | 17.60%    | 41 |
| Unsure                 | 21.89%    | 51 |
| Total Respondents: 233 |           |    |

### Q15 Do you feel your lakefront home is at risk of flooding or erosion?



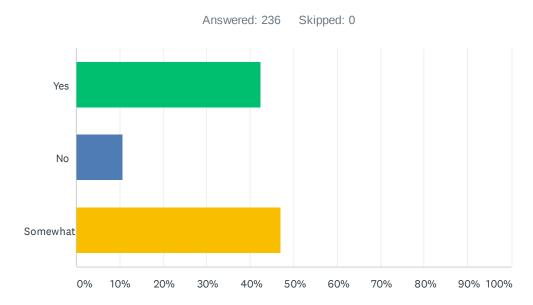
| ANSWER CHOICES | RESPONSES |     |
|----------------|-----------|-----|
| Yes            | 35.32%    | 83  |
| No             | 47.23%    | 111 |
| Unsure         | 17.45%    | 41  |
| TOTAL          |           | 235 |

## Q16 If yes or unsure, would you consider moving or rebuilding your home away from the flooding or erosion hazard?



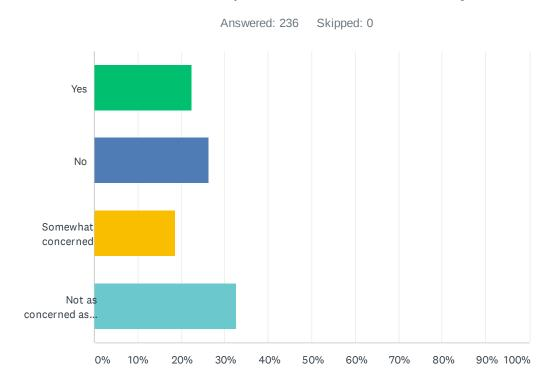
| ANSWER CHOICES                      | RESPONSES |    |
|-------------------------------------|-----------|----|
| Yes                                 | 9.20%     | 16 |
| No, it is too expensive             | 22.41%    | 39 |
| No space to move it                 | 37.93%    | 66 |
| The risk isn't high enough yet      | 32.18%    | 56 |
| It will be the next owner's problem | 4.02%     | 7  |
| I haven't thought about it          | 18.39%    | 32 |
| Total Respondents: 174              |           |    |

### Q17 Do you feel knowledgeable about Lake Huron water levels?



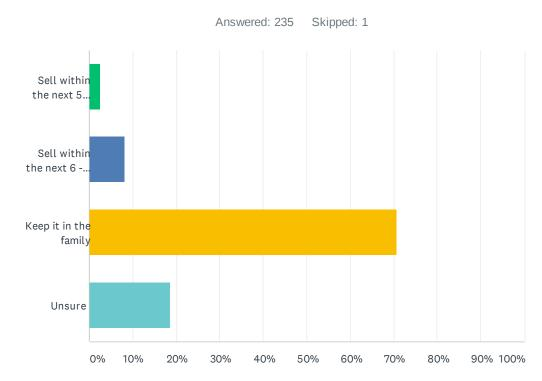
| ANSWER CHOICES | RESPONSES |     |
|----------------|-----------|-----|
| Yes            | 42.37%    | 100 |
| No             | 10.59%    | 25  |
| Somewhat       | 47.03%    | 111 |
| TOTAL          |           | 236 |

### Q18 If water levels were to drop to record lows, would you be concerned?



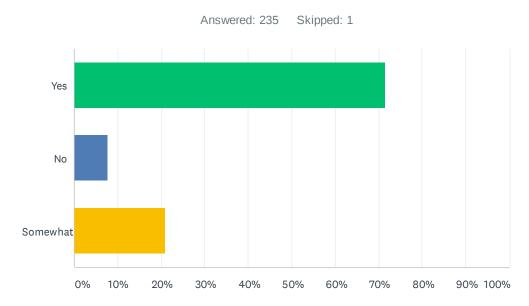
| ANSWER CHOICES                   | RESPONSES |     |
|----------------------------------|-----------|-----|
| Yes                              | 22.46%    | 53  |
| No                               | 26.27%    | 62  |
| Somewhat concerned               | 18.64%    | 44  |
| Not as concerned as record highs | 32.63%    | 77  |
| TOTAL                            |           | 236 |

### Q19 What are you planning to do with your property in the future?



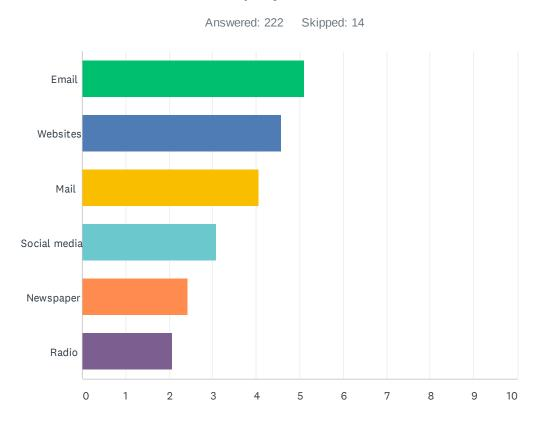
| ANSWER CHOICES                    | RESPONSES  |
|-----------------------------------|------------|
| Sell within the next 5 years      | 2.55% 6    |
| Sell within the next 6 - 15 years | 8.09% 19   |
| Keep it in the family             | 70.64% 166 |
| Unsure                            | 18.72% 44  |
| TOTAL                             | 235        |

## Q20 Are you concerned about how climate change will impact the shoreline in the future?



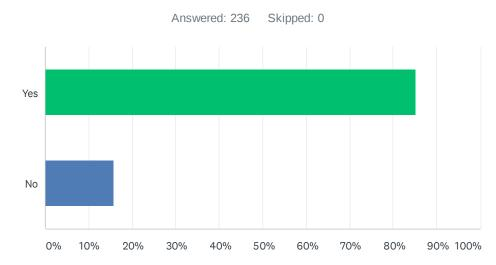
| ANSWER CHOICES | RESPONSES |    |
|----------------|-----------|----|
| Yes            | 71.49% 16 | 38 |
| No             | 7.66% 1   | 18 |
| Somewhat       | 20.85% 4  | 19 |
| TOTAL          | 23        | 35 |

### Q21 Maitland Conservation is updating our shoreline hazard mapping. Please rank your preferred method(s) of receiving information about the project.



|              | 1             | 2            | 3            | 4            | 5            | 6            | TOTAL | SCORE |
|--------------|---------------|--------------|--------------|--------------|--------------|--------------|-------|-------|
| Email        | 54.33%<br>113 | 28.37%<br>59 | 5.77%<br>12  | 2.88%<br>6   | 2.88%<br>6   | 5.77%<br>12  | 208   | 5.11  |
| Websites     | 27.53%<br>49  | 28.65%<br>51 | 28.65%<br>51 | 7.87%<br>14  | 3.93%<br>7   | 3.37%<br>6   | 178   | 4.58  |
| Mail         | 12.83%<br>24  | 29.95%<br>56 | 25.67%<br>48 | 19.25%<br>36 | 6.95%<br>13  | 5.35%<br>10  | 187   | 4.06  |
| Social media | 8.92%<br>14   | 5.73%<br>9   | 22.93%<br>36 | 31.21%<br>49 | 9.55%<br>15  | 21.66%<br>34 | 157   | 3.08  |
| Newspaper    | 1.91%<br>3    | 3.18%<br>5   | 10.19%<br>16 | 22.29%<br>35 | 44.59%<br>70 | 17.83%<br>28 | 157   | 2.42  |
| Radio        | 3.14%<br>5    | 5.66%<br>9   | 7.55%<br>12  | 8.18%<br>13  | 29.56%<br>47 | 45.91%<br>73 | 159   | 2.07  |

#### Q22 Would you like to enter a draw for two white C. R. Plastic Classic Adirondack chairs? Please note that the chairs may not be exchanged for cash or other items. Thank you to Watson's Home Hardware for supporting this prize.

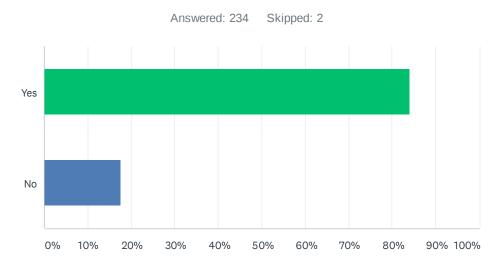


| ANSWER CHOICES         | RESPONSES  |
|------------------------|------------|
| Yes                    | 85.17% 201 |
| No                     | 15.68% 37  |
| Total Respondents: 236 |            |

### Q23 If yes, please provide your name and email address or phone number. If you're the winner we'll contact you to arrange delivery.

Answered: 196 Skipped: 40

### Q24 Would you like to be added to our shoreline mailing list?



| ANSWER CHOICES         | RESPONSES |     |
|------------------------|-----------|-----|
| Yes                    | 84.19% 1  | .97 |
| No                     | 17.52%    | 41  |
| Total Respondents: 234 |           |     |

### Q25 If yes, please provide your name and email or mailing address.

Answered: 193 Skipped: 43